

DELTA PROFESSIONAL


ISO 100/21°, FINE GRAIN, BLACK AND WHITE PROFESSIONAL FILM FOR SUPERB PRINT QUALITY

ILFORD 100 DELTA PROFESSIONAL is a medium speed, fine grain, black and white film, ideal for pictorial and fine art photography.

100 DELTA Professional 35mm film is coated on 0·125mm/5-mil acetate base and is available in 24 or 36 exposure cassettes, or in bulk lengths of 30·5 metres (100ft). 100 DELTA Professional 35mm film is supplied in DX coded cassettes, suitable for all 35mm cameras.

100 DELTA Professional rollfilm is coated on 0·110mm/4-mil clear acetate base with an anti-halation backing which clears during development. It is available in 120 lengths and is edge numbered 1 to 19.

100 DELTA Professional sheet film is coated on 0·180mm/7-mil polyester base with an antihalation backing which clears during development. It is available in a wide range of standard sizes. The emulsion faces the user when sheet film is held in the position shown.

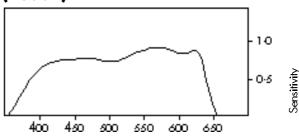


EXPOSURE RATING

100 DELTA Professional has a speed rating of ISO 100/21° (100ASA, 21DIN, EI 100/21) to daylight. Best results are obtained at EI 100/21, but good image quality will also be obtained at meter settings from EI 50/18 to EI 200/24.

It should be noted that the exposure index (EI) range recommended for 100 DELTA Professional is based on a practical evaluation of film speed and is not based on foot speed, as is the ISO standard.

SPECTRAL SENSITIVITY Wedge spectrogram to tungsten light (2850K)



Wavelength nm

FILTER FACTORS

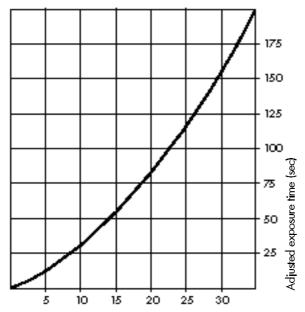
100 DELTA Professional film may be used with all types of filters (eg colour, polarising and neutral density filters) in the usual way. Follow the instructions given by the filter manufacturer.

The exposure increase in daylight may vary with the angle of the sun and the time of day. In the late afternoon or the winter months, when daylight contains more red light, green and blue filters may need slightly more exposure than usual.

Cameras with through-the-lens metering will usually adjust the exposure automatically when using filters. With some automatic exposure cameras, the correction given for deep red and orange filters can produce negatives under exposed by as much as 1 ½ stops.

MAKING LONG EXPOSURES

For exposures between 1/2 and 1/10 000 second, no adjustments are needed for reciprocity law failure. When exposures longer than 1/2 second are given, 100 DELTA Professional along with other films, needs to be given more exposure than indicated by a meter. Use the graph to calculate the increased exposure time which should be given once the measured time is known.



Measured exposure time (sec)

CHOOSING THE BEST ILFORD DEVELOPER FOR THE JOB Manual processing (eg spiral tank, dish, deep tank) and rotary processors

	Liquid	Powder
Best overall image quality	ILFOTEC DD-X	ID-11 (stock)
Finest grain (El 100/21)	ILFOTEC DD-X	PERCEPTOL (1+1)
Finest grain (El 50/18)	ILFOTEC DD-X	PERCEPTOL (stock)
Maximum sharpness	ILFOTEC HC (1+31)	ID-11 (1+3)
Maximum film speed (El 200/24)	ILFOTEC DD-X	MICROPHEN (stock)
One-shot convenience	ILFOSOL S (1+14) ILFOTEC DD-X	ID-11 (1+1) MICROPHEN (1+1)
Economy	ILFOTEC LC29 (1+29)	ID-11 (1+3) MICROPHEN (1+3)
Replenishable	ILFOTEC HC	ID-11 MICROPHEN PERCEPTOL

Machine processing

madiiio piotoss	9	
Dip and dunk	ILFOTEC DD ID-1 1 MICROPHEN ILFOTEC HC	Best overall image quality (liquid) and long tank life Best overall image quality (powder) and long tank life Maximum film speed and long tank life Flexible process time, range of dilutions and economy
Short leader	ILFOTEC RT RAPID ILFOTEC HC	Rapid processing, best overall image quality and long tank life Range of dilutions, flexibility and economy
Roller transport	ILFOTEC RT RAPID	Rapid processing

DEVELOPMENT TIMES

The table gives development times for both manual and machine processing 100 DELTA Professional. These times will produce negatives of average contrast suitable for printing in all enlargers. The development times are intended as a guide and may be altered if a different result is needed.

For manual processing in spiral tanks and deep tanks, the development times are based on intermittent agitation. Where continuous agitation is used for manual processing (as in a dish/tray or with some types of developing tank), reduce these times by up to 15%. For use in rotary processors without a pre-rinse, reduce the spiral tank development times by up to 15%. A pre-rinse is not recommended as it can lead to uneven processing.

		35mm film, Rollfilm & Sheet film		
	Dilution	Meter se El 50/18	tting 3 El 100/21	El 200/24
Spiral tank, deep tai	nk, dip and dunk	machines (n		°F)
ILFORD developer	· ·	•	· · ·	•
ID-11	stock 1+1 1+3	7 10 15	8½ 11 20	10½ 13
MICROPHEN	stock 1+1 1+3	- - -	6 ^{1/} 2 10 14	8 14 20
PERCEPTOL	stock 1+1 1+3	12 13 16	15 17 22	
ILFOTEC DD-X	1+4	91/2	12	14
ILFOSOL S	1+9 1+14	41/2 61/2	6 10	<u>-</u>
ILFOTEC HC	1+31	5	6	8
ILFOTEC LC29	1+19 1+29	5 5 ½	6 7½	8 10
Non-ILFORD developer				
Acufine Acufine	stock	_	_	51/2
Agfa Refinal	stock		51/2	61/2
Agfa Rodinal	1+25 1+50	<i>7</i> 10	9 14	-
Fuji Super Prodol	stock 1 + 1	- -	5 8	6 ^{1/} 2 10
Kodak D-76	stock 1+1 1+3	7 91/ ₂ 14	9 12 22	11 14 -
Kodak HC-110	В	5	6	8
Kodak Microdol-X	stock 1+3	12 16	15 22	
Kodak T-Max	1+4	6	7	8
Paterson Acutol	1+10	_	16	_
Tetenal Ultrafin	1+10 1+20		6 91/ ₂	8 11 ¹ / ₂
Tetenal Ultrafin Plus	1+4	-	5	7
Tetenal Ultrafin SF	stock		5	7
Dip and dunk machir	<u> </u>			
ILFOTEC DD	1+4	51/2	7	7
Kodak T-Max RS	stock	5	6	8
ILFOLAB FP40, roller	-	ort leader n		
ILFOTEC RT RAPID	stock		45	55
Kodak Duraflo RT	stock	_	45	55

If 100 DELTA Professional has been inadvertently exposed at settings below El 50/18 or above El 200/24, the following guide will ensure usable negatives are obtained. Obviously, the quality of negatives processed in this way will not be so high as conventionally processed ones.

Manual processing (min/20°C/°F) - accidental exposure only

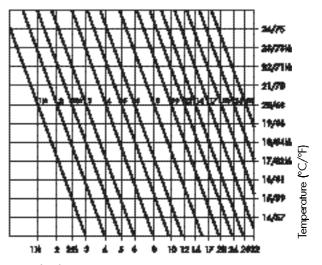
	Dilution	Meter settin El 25/15 and below	eg El 400/27 and above
MICROPHEN	stock	_	10
PERCEPTOL	stock	9	_

Note Development times may need adjusting to suit individual processing systems and working practices. If an established system is producing good results, adjust the recommended development times until the desired contrast level is obtained. Development times in other manufacturers' developers are included for your convenience, and are only a general guide. Other manufacturers can and do change their product specifications from time to time, and the development times may change as a result.

PROCESSING AT DIFFERENT TEMPERATURES

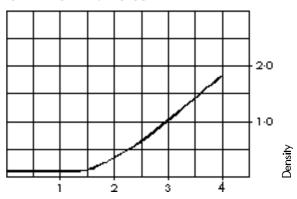
100 DELTA Professional film can be processed over a range of temperatures. Development times at temperatures other than 20°C/68°F may be calculated from the chart below.

For example, if 4 minutes at 20°C/68°F is recommended, the time at 23°C/73°F will be 3 minutes and the time at 16°C/61°F will be 6 minutes.



New development time (min)

CHARACTERISTIC CURVE



Relative log exposure

100 DELTA Professional rollfilm developed in ILFORD ID-11 stock for $8^{1/2}$ minutes at $20^{\circ}\text{C}/68^{\circ}\text{F}$ with intermittent agitation. This curve is also representative of the 35mm and sheet film formats.

PROCESSING

100 DELTA Professional can be processed in all types of processing equipment including spiral tanks, rotary processors, dishes/trays, deep tanks and automatic processors. Standard capacity figures and replenishment rates can be maintained. When fixing 100 DELTA Professional however, slightly longer times than used with conventional film are recommended for best results.

Safelight recommendations

Handle 100 DELTA Professional film in total darkness. For very brief inspections during processing, use the ILFORD 908 (very dark green) safelight filter, with a 15W bulb, fitted in a darkroom lamp (such as the ILFORD DL10 or DL20). Do not allow direct lighting from the safelight to fall on the film.

Agitation

Intermittent agitation is recommended for use in spiral tanks and deep tanks. Continuous agitation is recommended in dishes/trays (by rocking the dish/tray or by interleaving the sheets). As a general rule, follow the recommendations given by the processing equipment manufacturer.

Fixation

After development, rinse the film in water or an acid stop bath (ILFORD IN-1) and fix in ILFORD HYPAM or UNIVERSAL RAPID (1+4) fixer for 3–5 minutes at 20°C/68°F. A hardener is recommended only when processing at high temperatures (above 30°C/86°F) or in a roller transport processor.

Washing

Where a non-hardening fixer, such as HYPAM or UNIVERSAL RAPID, has been used, wash the film in running water for 5–10 minutes at a temperature within $5^{\circ}\text{C}/9^{\circ}\text{F}$ of the processing temperature.

For spiral tank use, when a non-hardening fixer has been used, the following method of washing is recommended. This method of washing is faster, uses less water yet still gives negatives of archival permanence.

- 1 Process the film in a spiral tank.
- 2 Fix it using HYPAM or UNIVERSAL RAPID fixer.
- 3 After fixation, fill the tank with water at the same temperature as the processing solutions, and invert it five times.
- 4 Drain the water away and refill. Invert the tank ten times.
- 5 Drain and refill it for the third time and invert the tank twenty times. Drain the water away.

A final rinse in water to which a few drops of ILFORD ILFOTOL wetting agent have been added will aid rapid and uniform drying.

Drying

To avoid drying marks, use a clean squeegee or chamois cloth to wipe 100 DELTA Professional film before hanging it to dry. Dry 100 DELTA Professional at 30–40°C/86-104°F in a drying cabinet or at room temperature in a clean dust-free area.

STORAGE

Store 100 DELTA Professional in a cool (10–20°C/50-68°F), dry place in its original packaging.

Exposed film

Once exposed, process 100 DELTA Professional as soon as practical. Images on exposed but unprocessed film will not degrade for up to several months when stored as recommended.

Negatives

Store processed negatives in a cool (10–20°C/50-68°F), dry place, in the dark. Suitable storage sleeves include those made of cellulose triacetate, Mylar or paper (pH 6·5–7·5) or inert polyester.

ILFORD Imaging UK Limited, Town Lane, Mobberley Knutsford, Cheshire WA16 7JL, England www.ilford.com